DESCRIPTION

The VLA332-24150A is an isolated DC-DC converter designed to control the industrial equipment. It can input the DC400~850V directly and convert to low voltage. Total output power is 150W.

FEATURES

•Input ----- 400V to 850V DC

•Output-----+24V, 6.3A (150W)


•Electrical isolation (between input and output)

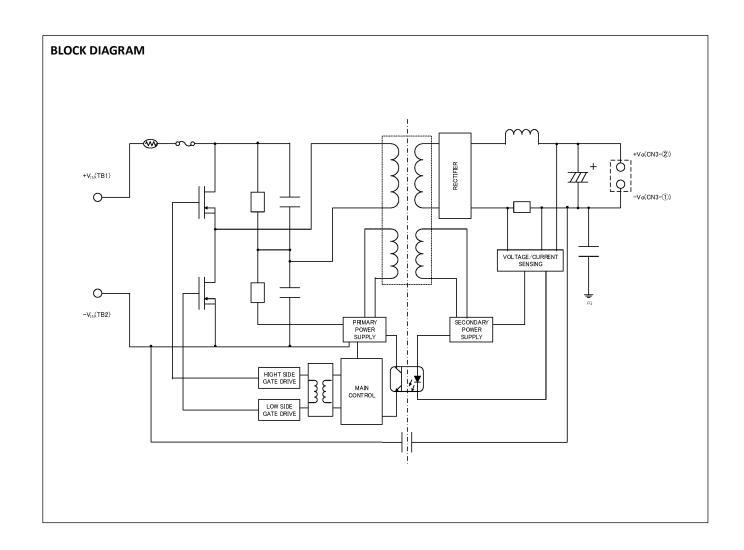
----- 2500Vrms 1 minute

- Over current protection (auto resumption)
- Over voltage protection
- •Forced-air cooling



On-board pre-regulator for industrial control equipment






ISOLATED TYPE DC-DC CONVERTER

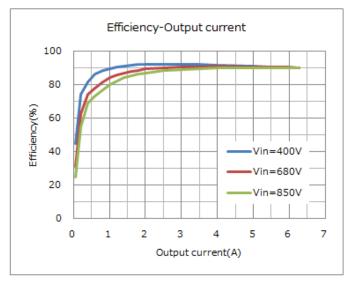
PRODUCT SPECIFICATION (unless otherwise noted, Ta=25°C)

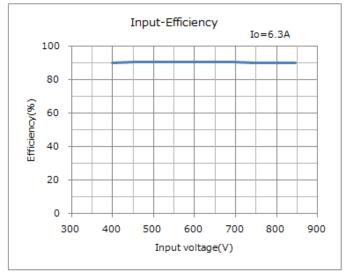
	Parameter		Test conditions	Note
RATING	VIN	Input voltage	DC850V	Maximum rating,TB1-TB2
	Vo	Output voltage	24V	
	Io	Output current	6.3A	Maximum rating(Forced-air cooling)
	Po	Output power	150W	Maximum rating(Forced-air cooling)
INPUT	VIN	Recommended range	DC400~850V	TB1-TB2
	η	Efficiency	88% (typ)	VIN=680V,Io=6.3A
OUTPUT	Vo	Output voltage range	22.8~25.2V	Rated Input/output,CN32-1
	Reg-I	Input regulation	480mV (max)	Rated Input/output
	Reg-L	Load regulation	720mV (max)	Rated Input/output
	Vpp	Ripple voltage	240mV (max)	Rated Input/output *1
ELECTRICAL ISORATION	Viso	between Input and Output	AC2500V	Sine wave voltage, 60Hz, 1min
		between Input and FG	AC2500V	Sine wave voltage, 60Hz,1min *2
		between Output and FG	AC1500V	Sine wave voltage, 60Hz,1min *2
WORKING ENVIRONMENT	Topr	Operating temperature	-10∼55℃	without dew condensation,
		/humidity	/20~90%RH	(Forced-air cooling)
	Tstg	Storage temperature /humidity	-20~75℃ /20~90%RH	without dew condensation
	Cooling system		Forced-air cooling [1.50mm ³ /min]	Refer to Forced-air cooling direction
PROTECTION	Output over current		7A (min)	Output decline, Refer to overload characteristics
	Output over voltage		30V (typ)	Output stop, Return by re-input
OTHERS	Outline dimension		75×160×38.5mm	Including the height of back side part
	Safety approval		IEC60950-1 based	
	Environmental chemicals		RoHS	

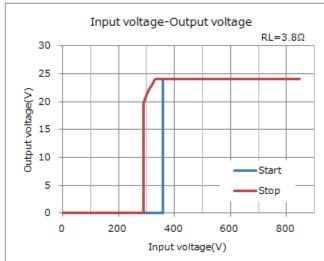
- *1 Not contain the spike noise. (By measurement board with the capacitor(47uF) separated from output within 150mm.)
- *2 Please refer to outline dimension. (FG:φ3.5-2 through hole)
- *3 Please be sure to have a load 50mA or more for Vo terminal, in order to stabilize operation of this product.

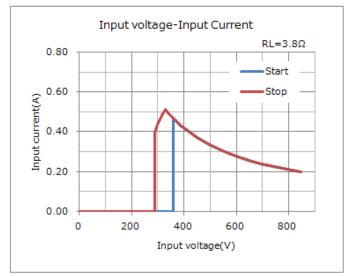


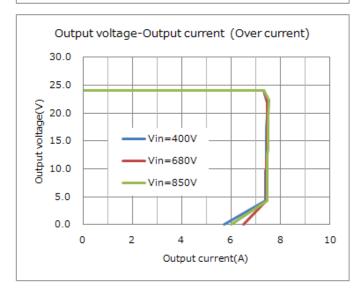
TYPCAL CHARACTERISTICS (Topr=25°C)

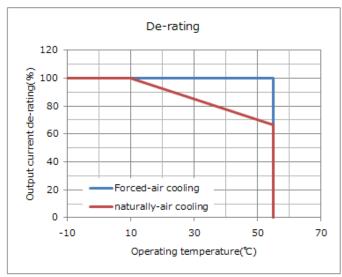




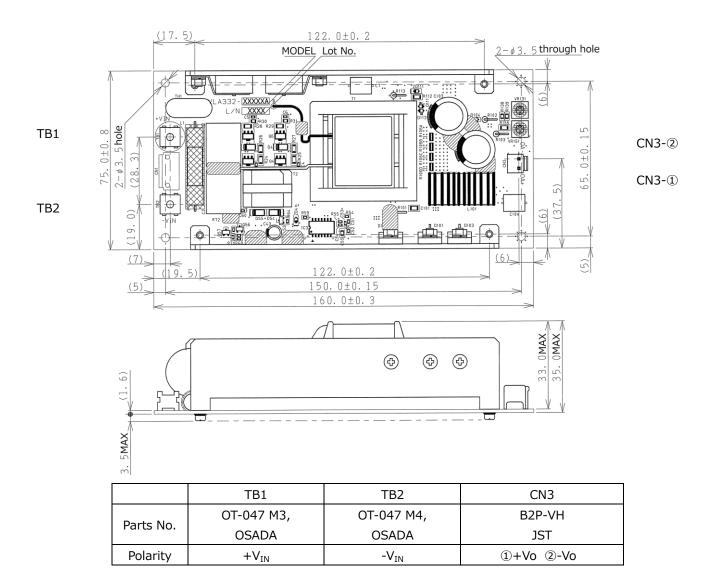




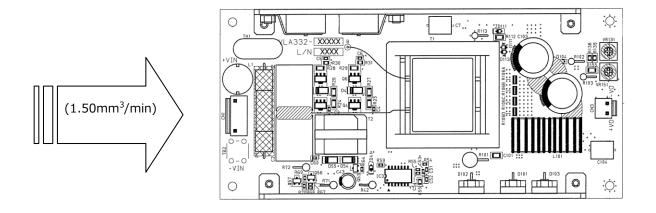




OUTLINE DIMENSIONS AND CONNECTOR, TERMINAL



FORCED-AIR COOLING DIRECTION



FOR SAFETY USING

Great detail and careful attention are given to the production activity of Hics, such as the development, the quality of production, and in it's reliability. However the reliability of Hics depends not only on their own factors but also in their condition of usage. When handling Hics, please note the following cautions.

CAUTIONS				
Packing	The materials used in packing Hics can only withstand normal external conditions. When exposed to outside shocks, rain and certain environmental contaminators, the packing materials will deteriorates. Please take care in handling.			
Carrying	 Don't stack boxes too high. Avoid placing heavy materials on boxes. Boxes must be positioned correctly during transportation to avoid breakage. Don't throw or drop boxes. Keep boxes dry. Avoid rain or snow. Minimal vibration and shock during transportation is desirable. 			
Storage	 When storing Hics, please observe the following notices or possible deterioration of their electrical characteristics, risk of solderability, and external damage may occur. 1) Devices must be stored where fluctuation of temperature and humidity is minimal, and must not be exposed to direct sunlight. Store at the normal temperature of 5 to 30 degrees Celsius with humidity at 40 to 60%. 2) Avoid locations where corrosive gasses are generated or where much dust accumulates. 3) Storage cases must be static proof. 4) Avoid putting weight on boxes. 			
Extended storage	When extended storage is necessary, Hics must be kept non-processed. When using Hics which have been stored for more than one year or under severe conditions, be sure to check that the exterior is free from flaw and other damages.			
Maximum ratings	To prevent any electrical damages, use Hics within the maximum ratings. The temperature, current, voltage, etc. must not exceed these conditions.			
Polarity	To protect Hics from destruction and deterioration due to wrong insertion, make sure of polarity in inserting leads into the board holes, conforming to the external view for the terminal arrangement.			

Keep safety first in your circuit designs!

ISAHAYA Electronics Corporation puts the maximum effort into making semiconductor products better and more reliable, but there is always the possibility that trouble may occur with them. Trouble with semiconductors may lead to personal injury, fire or property damage. Remember to give due consideration to safety when making your circuit designs, with appropriate measures such as (1)placement of substitutive, auxiliary circuits, (2)use of non-flammable material or (3) prevention against any malfunction or mishap.

Notes regarding these materials

- These materials are intended as a reference to our customers in the selection of the ISAHAYA products best suited to the customer's application; they don't convey any license under any intellectual property rights, or any other rights, belonging to ISAHAYA Electronics Corporation or a third party.
- · ISAHAYA Electronics Corporation assumes no responsibility for any damage, or infringement of any third party's rights, originating in the use of any product data, diagrams, charts or circuit application examples contained in these materials.
- All information contained in these materials, including product data, diagrams and charts, represent information on products at the time of publication of these materials, and are subject to change by ISAHAYA Electronics Corporation without notice due to product improvements or other reasons. It is therefore recommended that customers contact ISAHAYA Electronics Corporation or an authorized ISAHAYA products distributor for the latest product information before purchasing a product listed herein.
- ISAHAYA Electronics Corporation products are not designed or manufactured for use in a device or system that is used under circumstances in which human life is potentially at stake. Please contact ISAHAYA Electronics Corporation or an authorized ISAHAYA products distributor when considering the use of a product contained herein for any specific purposes, such as apparatus or systems for transportation, vehicular, medical, aerospace, nuclear, or undersea repeater use.

 The prior written approval of ISAHAYA Electronics Corporation is necessary to reprint or reproduce in whole or in part these
- materials.
- · If these products or technologies are subject to the Japanese export control restrictions, they must be exported under a license from the Japanese government and cannot be imported into a country other than the approved destination. Any diversion or re-export contrary to the export control laws and regulations of Japan and/or the country of destination is
- Please contact ISAHAYA Electronics Corporation or an authorized ISAHAYA products distributor for further details on these materials or the products contained therein.

5



Jun. 2017