DESCRIPTION

The VLA315H-24100A is an isolated DC-DC converter designed to control the industrial equipment. It can input DC1000Vmax directly and convert to low voltage.

Total output power is 100W.

FEATURES

•Wide input voltage----- 400V to 1000V DC

•Output -----+24V, 4.2A (100.8W)


•Electrical isolation (between input and output)

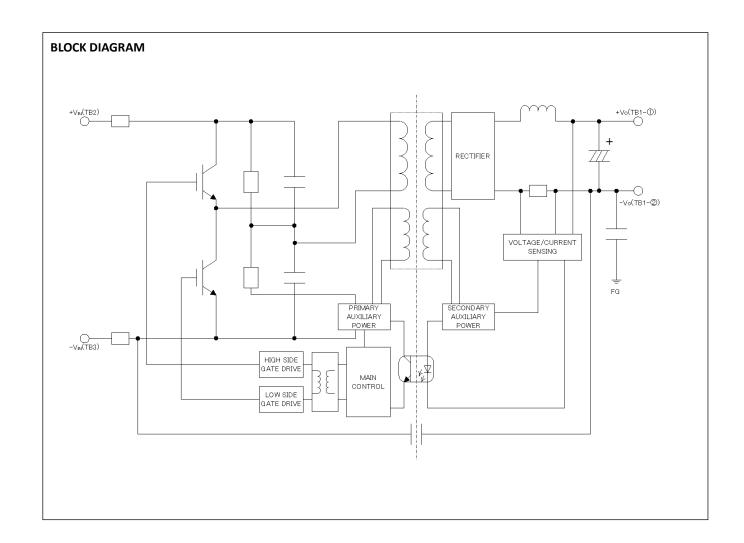
----- 2500Vrms 1 minute

•Over current protection (auto resumption)

APPLICATIONS

On-board pre-regulator for industrial control equipment





ISOLATED TYPE DC-DC CONVERTER

MAXIMUM RATINGS (unless otherwise noted, Ta=25°C)

Symbol	Parameter	Conditions	Ratings	Unit
V _{IN}	Input voltage	-	1000	V
Io	Output current	-	4.2	Α
Topr	Operating temperature	No condensation (*1)	-10 ~ +55	°C
Tstg	Storage temperature	No condensation	-20 ~ +75	°C
Viso	Electrical isolation between input and output	Sine wave voltage, 60Hz, 1min	2500	Vrms
Electrical isolation between output and FG		Sine wave voltage, 60Hz, 1min (*2)	2500	Vrms

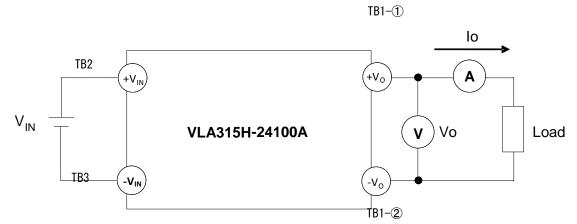
- (*1) Please refer to de-rating characteristics.
- (*2) Please refer to outline dimension. (FG: ϕ 3.5 through hole)

ELECTRICAL CHARACTERISTICS (unless otherwise noted, V_{IN}=680V, Ta=25°C)

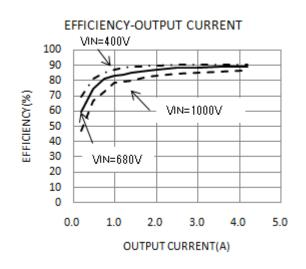
Symbol	Parameter	Test conditions	Limits			Unit
			Min.	Тур.	Max.	Oill
V _{IN}	Input voltage	Recommended range	400	680	1000	V
Vo	Output voltage	Io=0.2 ~ 4.2A	22.8	24.0	25.2	V
Reg _{-l}	Input regulation	Io=4.2A, V _{IN} =400~1000V	-	ı	100	mV
Reg _{-L}	Load regulation	Io=0.2 ~ 4.2A	-	ı	150	mV
Vp-p	Ripple voltage	lo=4.2A (*3)	-	-	240	mV
η	Efficiency	Io=4.2A	-	88	-	%

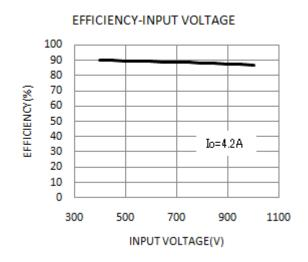
- (*3) Not contain the spike noise.
 - (By measurement board with the capacitor(47uF) separated from output within 150mm.)
- (*4) Please be sure to have a load 200mA or more for Vo terminal, in order to stabilize operation of this product.

TEST CIRCUIT DIAGRAM

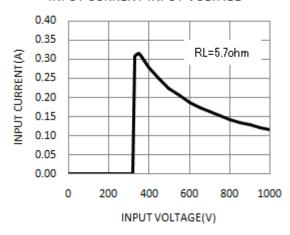


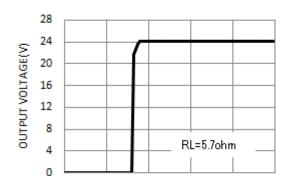
TYPICAL CHARACTERISTICS (Ta=25°C)





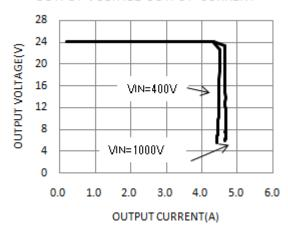
INPUT CURRENT-INPUT VOLTAGE





OUTPUT VOLTAGE-INPUT VOLTAGE

OUTPUT VOLTAGE-OUTPUT CURRENT



DE-RATING CHARACTERISTICS

400

600

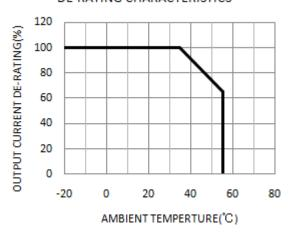
INPUT VOLTAGE(V)

800

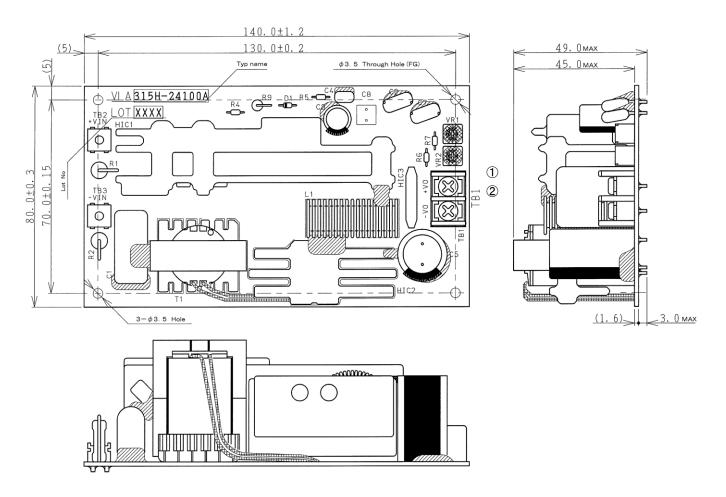
1000

0

200



OUTLINE DIMENSION



SPECIFICATION OF TERMINALS

	TB1	TB2	TB3
Parts No.	OTB-720-B-2P M3.5,	OT-047 M3,	OT-047 M3,
	OSADA	OSADA	OSADA
Polarity	①+Vo ②-Vo	+V _{IN}	-V _{IN}

ISOLATED TYPE DC-DC CONVERTER

FOR SAFETY USING

Great detail and careful attention are given to the production activity of Hics, such as the development, the quality of production, and in it's reliability. However the reliability of Hics depends not only on their own factors but also in their condition of usage. When handling Hics, please note the following cautions.

	CAUTIONS
Packing	The materials used in packing Hics can only withstand normal external conditions. When exposed to outside shocks, rain and certain environmental contaminators, the packing materials will deteriorates. Please take care in handling.
Carrying	 Don't stack boxes too high. Avoid placing heavy materials on boxes. Boxes must be positioned correctly during transportation to avoid breakage. Don't throw or drop boxes. Keep boxes dry. Avoid rain or snow. Minimal vibration and shock during transportation is desirable.
Storage	 When storing Hics, please observe the following notices or possible deterioration of their electrical characteristics, risk of solderability, and external damage may occur. 1) Devices must be stored where fluctuation of temperature and humidity is minimal, and must not be exposed to direct sunlight. Store at the normal temperature of 5 to 30 degrees Celsius with humidity at 40 to 60%. 2) Avoid locations where corrosive gasses are generated or where much dust accumulates. 3) Storage cases must be static proof. 4) Avoid putting weight on boxes.
Extended storage	When extended storage is necessary, Hics must be kept non-processed. When using Hics which have been stored for more than one year or under severe conditions, be sure to check that the exterior is free from flaw and other damages.
Maximum ratings	To prevent any electrical damages, use Hics within the maximum ratings. The temperature, current, voltage, etc. must not exceed these conditions.
Polarity	To protect Hics from destruction and deterioration due to wrong insertion, make sure of polarity in inserting leads into the board holes, conforming to the external view for the terminal arrangement.

Keep safety first in your circuit designs!

ISAHAYA Electronics Corporation puts the maximum effort into making semiconductor products better and more reliable, but there is always the possibility that trouble may occur with them. Trouble with semiconductors may lead to personal injury, fire or property damage. Remember to give due consideration to safety when making your circuit designs, with injury, fire or property damage. Remember to give due consideration to safe appropriate measures such as (1)placement of substitutive, auxiliary circuits, (2)use of non-flammable material or (3)prevention against any malfunction or mishap.

Notes regarding these materials

- These materials are intended as a reference to our customers in the selection of the ISAHAYA products best suited to the customer's application; they don't convey any license under any intellectual property rights, or any other rights, belonging to ISAHAYA Electronics Corporation or a third party.
- ISAHAYA Electronics Corporation assumes no responsibility for any damage, or infringement of any third party's rights, originating in the use of any product data, diagrams, charts or circuit application examples contained in these materials.
- All information contained in these materials, including product data, diagrams and charts, represent information on products at the time of publication of these materials, and are subject to change by ISAHAYA Electronics Corporation without notice due to product improvements or other reasons. It is therefore recommended that customers contact ISAHAYA Electronics Corporation or an authorized ISAHAYA products distributor for the latest product information before purchasing a product
- ISAHAYA Electronics Corporation products are not designed or manufactured for use in a device or system that is used under circumstances in which human life is potentially at stake. Please contact ISAHAYA Electronics Corporation or an authorized ISAHAYA products distributor when considering the use of a product contained herein for any specific purposes, such as apparatus or systems for transportation, vehicular, medical, aerospace, nuclear, or undersea repeater use.
 The prior written approval of ISAHAYA Electronics Corporation is necessary to reprint or reproduce in whole or in part these
- If these products or technologies are subject to the Japanese export control restrictions, they must be exported under a license from the Japanese government and cannot be imported into a country other than the approved destination. Any diversion or re-export contrary to the export control laws and regulations of Japan and/or the country of destination is
- prohibited.
 Please contact ISAHAYA Electronics Corporation or an authorized ISAHAYA products distributor for further details on these materials or the products contained therein.

6

Dec. 2014